




**AUTO LEVEL** 

# AT-G series



## The AT-G series contains a



# ,

The instrument has a completely waterproof telescope and is, therefore, ideal for all kinds of wet-surveying operations, in light rain or in tunnels.

SEALED TELESCOPE

**WATERPROOF** 

**CONSTRUCTION** 

Only test-approved telescopes are used and, furthermore, dry nitrogen gas is sealed in the telescope tube which effectively prevents lens clouding and moisture condensation.

## ANGULAR READING TO 10 MINUTES [AT-G1]

Model AT-G1 has a glass horizontal circle which is graduated in 10 minute divisions (10c divisions) and numbered every degree (one grade), with calibrations from 0° to 360° (0g to 400g). Furthermore, readings are possible through a 25x reading microscope, with only a slight shift of the eye, from the telescope eyepiece. And, the horizontal circle freely rotates for zero alignment.

# AT-G1

## Topcon's newlyand more compa waterpro

## PRECISION-BUILT FO AND PL







## NEW ERGONOMIC DESIGN

Redesigned for smoother, easier operation all around, Topcon's new G-series levels offer a larger knob for faster, accurate adjustments and new materials for lighter weight when you're on the move.

## 2 SPEED FOCUSING [AT-G1/G2A]

Fine and coarse focusing is provided by a coaxial focusing knob, which permits rapid setting and accurate focusing for perfect image at the same time.

# level product that meets all po

designed engineering and construction automatic level act than ever. They are lightweight for easy transport a of telescope is effective for all kinds of wet surveying o



## SHORT FOCUS CONSTRUCTION LEVELS BUILT

## CLAMPLESS FINE HORIZONTAL ADJUSTMENTS

Fine horizontal adjustments are possible at any point through 360° (400g) of the arc, without clamping action, which means that target alignments are greatly speeded up.

Furthermore, fine horizontal knobs are available on both sides, for very easy and speedy adjustments.

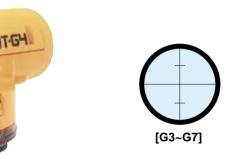
## FAST INSTRUMENT SET-UP

Very fast instrument set-up is possible because the base plate can be used for fixing on top of dome head tripods, such as the TOPCON Dome Head Aluminum Tripod.



# ssible level applications.

# Is are streamlined nd the completely perations.





### T TOUGH TO LAST

#### VERY SHORT 0.5 METER FOCUSING [AT-G3/G4/G6]

AT-G3/G4/G6 has a short range setting position of 0.5 meter which is suitable for close range work carried out by builders and contractors.

#### EASY-TO-SEE CIRCULAR LEVEL OBSERVATION

The circular level is checked very easily with a slight shift of the eye, with a clear, distinct view observed via reflecting pentagonal mirror (AT-G1/G2/G3), pentagonal prism (AT-G2A), hinged mirror (AT-G4/G6) or fixed mirror (AT-G7).



AT-G1



AT-G2A



AT-G4

## ANGULAR READING [AT-G2~G7]


The horizontal circle is graduated from 0° to 360° (0g to 400g) clockwise in 1° (1g) divisions and the value is indicated for each 10° (10g).



## RAPID, STABLE AUTOMATIC LEVELING

A time-proven magnetically-damped compensator is incorporated for automatic leveling action. It is not affected by fine vibrations and has been proven to have very stable precision, thus speeding up automatic leveling operations and producing accurate results.

The TOPCON-exclusive automatic leveling system utilizes four special mylar ribbons for hanging the magnetic damper compensator, which is, therefore, not influenced by the magnetic field, as well as having superior resistance to cold, heat and shock.



#### RUBBER EYEPIECE CAP

Sighting through Topcon G-series levels include AT-G7 is safe for anyone who wears eyeglasses.

With their protective rubber eyepiece caps, scratches and abrasions are reduced or eliminated completely.





## **OPTIONAL ACCESSORIES**

#### **DIAGONAL EYEPIECE**

Setting the diagonal eyepiece in place of the standard telescope eyepiece provides for collimating with easy posture.

[AT-G1/G2/G2A/G3]



#### **40X EYEPIECE**

Increases magnification of the telescope of AT-G series engineering auto levels from 32X to 40X for even more precise leveling. [AT-G1/G2/G2A]



#### **OPTICAL MICROMETER**

Get greater accuracy from AT-G series engineering auto levels. In one kilometer of double run levelling, accuracy is improved to ±0.4mm (0.001 ft.).

Attaches to front of objective lens with a counter-weight attached to the eyepiece. [AT-G1/G2/G2A/G3]



#### **ILLUMINATOR-5**

Provides light to the telescope reticle when available light is insufficient, for example, in tunnels or at night.

[AT-G1/G2/G2A/G3]



#### **CENTERING PLATFORM**

When used on top of tripod provides quick and simple centering on reference points. Parallel shifts of 100mm vertically and 30mm laterally.



### **SPECIFICATIONS**

MODEL	AT-G1	AT-G2/G2A	AT-G3	AT-G4	AT-G6	AT-G7
ITEM	AI-GI	A1-02/02A	A1-G3	A1-G4	A1-G0	AI-G/
Telescope						
Length (mm/in.)	229/9	229/9	230/9	192/7.7	193/7.7	204/8
Image	Erect	Erect	Erect	Erect	Erect	Erect
Magnification	32×	32×	30×	26×	24×	22×
Objective lens (mm/in.)	45/1.8	45/1.8	40/1.6	30/1.2	30/1.2	30/1.2
Relative brightness	1.98	1.98	1.78	1.33	1.56	1.86
Field of view	1°20′	1°20′	1°30′	1°30′	1°30′	1°30′
Resolving power	2.5"	2.5"	3.0"	3.5"	4.0"	4.0"
Minimum focus (m/ft.)	1.0/3.2	1.0/3.2	0.5/1.6	0.5/1.6	0.5/1.6	0.9/2.9
Stadia constant (m)	0	0	0	0	0	0.1
Stadia ratio	100	100	100	100	100	100
Circular Level						
Sensitivity (/2mm)	8′	8′	8′	8′	8′	10′
Automatic Leveling						
Setting accuracy	±0.3"	±0.3"	±0.3"	±0.3"	±0.3"	±0.5"
Compensating range	±15′	±15′	±15′	±15′	±15′	±10′
Accuracy at 30m/100ft						
w/o optical micrometer (mm/in.)	_		_	±2.0/±0.08	±2.0/±0.08	±2.5/±0.1
Accuracy 1km Double Run Level						
w/o optical micrometer (mm/in.)	±0.7/±0.03	±0.7/±0.03	±1.5/±0.06	±2.0/±0.08	±2.0/±0.08	±2.5/±0.1
with optical micrometer (mm/in.)	±0.4/±0.02	±0.4/±0.02	±1.0/±0.04	_	_	_
Horizontal Circle						
Dimameter (mm/in.)	90/3.5	117/4.7	117/4.7	117/4.7	117/4.7	102/4.0
Minimum division	10'(0.1g)	1°(1g)	1°(1g)	1°(1g)	1°(1g)	1°(1g)
Weight						
Instrument (kgs./lbs.)	2.1/4.6	1.8/4.1	1.8/4.1	1.6/3.5	1.6/3.5	1.2/2.6
Plastic carrying case (kgs./lbs.)	1.3/2.9	1.3/2.9	1.3/2.9	1.3/2.9	1.3/2.9	1.2/2.6

<sup>•</sup> Designs and specifications herein are subject to change without notice.

In order to obtain the best results with this instrument, please be sure to review all user instructions prior to operation.





TOPCON CORPORATION



75-1 Hasunuma-cho, Itabashi-ku, Tokyo 174-8580, Japan Phone: 3-3558-2520 Fax: 3-3960-4214 www.topcon.co.ip

#### TOPCON AMERICA CORPORATION

CORPORATE OFFICE 37 West Century Road, Paramus, NJ 07652, U.S.A. Phone: 201-261-9450 Fax: 201-387-2710 www.Topcon.com

TOPCON CALIFORNIA
3880 Industrial Blvd, Suite 105, West Sacramento, CA 95691, U.S.A.
Phone: 916-374-8575 Fax: 916-374-8329
TOPCON MIDWEST

891 Busse Road, Elk Grove Village, IL 60007, U.S.A. Phone: 847-734-1700 Fax: 847-734-1712

#### TOPCON LASER SYSTEMS, INC.

nton. CA 94588. U.S.A 5758 West Las Positas Blvd., Pleasanton, CA 94588, U.S.A. Phone: 925-460-1300 Fax: 925-460-1315 www.topconlaser.com

#### TOPCON EUROPE B.V.

lle a/d IJssel. The Netherlands Esse Baan 11, 2908 LJ Capelle a/d IJssel, The Netherlands. Phone: 010-4585077 Fax: 010-4585045 www.topconeurope.com

#### **TOPCON BELGIUM**

Preenakker 8, 1785 Merchtem, Belgium Phone: 052-37.45.48 Fax: 052-37.45.79

#### TOPCON DEUTSCHLAND G.m.b.H.

Weidkamp 180, 45356 Essen, GERMANY Phone: 0201-8619-100 Fax: 0201-8619-111 ps@topcon.de www.topcon.de

#### TOPCON S.A.R.L.

89, Rue de Paris, 92585 Clichy, Cedex, France.
Phone: 33-1-41069490 Fax: 33-1-47390251 topcon@topcon.fr

#### TOPCON ESPAÑA S.A.

HEAD OFFICE

Frederic Mompou 5, ED. Euro 3, 08960, Sant Just Desvern Barcelona, Spain. Phone: 93-473-4057 Fax: 93-473-3932 www.topconesp.com

MADRID OFFICE Avenida Burgos, 16E, 1° 28036, Madrid, Spain. Phone: 91-302-4129 Fax: 91-383-3890

#### TOPCON SCANDINAVIA A. B.

#### TOPCON (GREAT BRITAIN) LTD.

TOPCON CORPORATION BELJING OFFICE
Topcon House Kennet Side, Bone Lane, Newbury, Berkshire RG14 5PX U.K.
TOPCON CORPORATION BELJING OFFICE
Room No. 962 Poly Plaza Building, 14 Dongzhimen Nandajie
survey, sales@topcon.co.uk

#### TOPCON SINGAPORE PTE. LTD.

Alexandra Distripark Block 4, #05-15, Pasir Panjang Road, Singapore 118491

TOPCON CORPORATION BEIRUT OFFICE
Phone: 2780222 Fax: 2733540 www.topcon.com.sg

P.O. BOX 70-1002 Antelias, BEIRUT-LEBANON.

#### TOPCON AUSTRALIA PTY. LTD.

408 Victoria Road, Gladesville, NSW 2111, Australia Phone: 02-9817-4666 Fax: 02-9817-4654 www.topcon.com.au

#### TOPCON INSTRUMENTS (THAILAND) CO., LTD.

77/162 Sinn Sathorn Tower, 37th Fi., Krungdhonburi Rd., Klongtonsai, Klongsarn, Bangkok 10600 Thailand. Phone: 662-440-1152~7 Fax: 662-440-1158

#### TOPCON INSTRUMENTS (MALAYSIA) SDN. BHD.

Lot 226 Jalan Negara 2, Pusat Bandar Taman Me Taman Melawati, 53100, Kuala Lumpur, Malaysia. Phone: 03-41079801 Fay: 03-41079796

#### TOPCON KOREA CORPORATION

Hyobong Bldg., 1306-1, Seocho-Dong, Seocho-Gu, Seoul, Korea. Phone: 02-3482-9231 Fax: 02-3481-1928 www.topcon.co.kr

#### TOPCON OPTICAL (H.K.) LIMITED

2/F., Meeco Industrial Bldg., No. 53-55 Au Pui Wan Street, Fo Tan Road, Shatin, N.T., Hong Kong Phone: 2690-1328 Fax: 2690-2221 www.topcon.com.hk

Room No. 962 Poly Plaza Building, 14 Dongzhi Dongcheng District, Beijing, 100027, China Phone: 10-6501-4191~2 Fax: 10-6501-4190

P. O. BOX 70-1002 Antelias, BEIRUT-LEBANON. Phone: 961-4-523525/961-4-523526 Fax: 961-4

#### **TOPCON CORPORATION DUBAI OFFICE**

lail Road, Deira, Dubai, UAE Offce No. 102, Khalaf Rashd Al NAILY Bldg., 245 Al Phone: 971-4-2696511 Fax: 971-4-2695272